# **OPTO 22**

## CONTROLLERS SNAP

page 1/8

DATA SHEET

Form 1047-080710

Part Number	Description						
SNAP-LCSX	Opto 22 SNAP Controller with 2 COM ports						
SNAP-LCSX-PLUS	Opto 22 SNAP Controller with 4 COM ports						

### Description

The SNAP-LCSX and SNAP-LCSX-PLUS controllers are the cost-effective answer to applications requiring small, powerful, real-time industrial control. These compact members of a field-tested and time-proven family of controllers offer tight integration with Opto 22's successful SNAP I/O<sup>™</sup> line of intelligent, industrial input/output systems and the Opto 22 FactoryFloor<sup>®</sup> software suite for industrial automation. At one-third the price and one-sixth the footprint of previous controllers, the SNAP-LCSX and LCSX-PLUS deliver on-the-spot control for distributed automation.

The two controllers have identical dimensions and share similar features, such as a single 5-volt power requirement and both DIN rail and panel mounting options. Both contain powerful 32-bit processors capable of a wide range of computing functions. SNAP-LCSX provides two COM ports and SNAP-LCSX-PLUS provides four. For simplification, the LCSX-PLUS is shown in most of the diagrams in this data sheet. Both the SNAP-LCSX and the SNAP-LCSX-PLUS are Factory Mutual approved.

#### Software

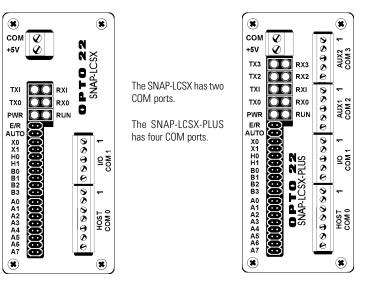
The SNAP-LCSX and LCSX-PLUS controllers are designed to work in combination with FactoryFloor, Opto 22's suite of Windows 32-bit software. FactoryFloor consists of four integrated components:


- OptoControl<sup>™</sup>, a graphical, flowchart-based development environment for machine control and process applications
- OptoDisplay<sup>™</sup>, an intuitive, shared database, HMI and trending package
- OptoServer<sup>™</sup>, a robust, OPC-compliant data server that connects the controller network with the PC network
- OptoConnect<sup>™</sup>, a bidirectional link between the SNAP controller database and Microsoft's SQL Server and Access databases.

SNAP-LCSX and LCSX-PLUS are configured and developed using OptoControl on a PC workstation. OptoControl is an easy

#### SNAP-LCSX

#### SNAP-LCSX-PLUS





Opto 22 • 43044 Business Park Drive • Temecula, CA 92590-3614 • Phone: (951) 695-3000 • (800) 321-OPTO • Fax: (951) 695-3095 • www.opto22.com

Inside Sales: (800) 321-OPTO • Product Support: (800) TEK-OPTO • (951) 695-3080 • Fax: (951) 695-3017 • E-mail: sales@opto22.com

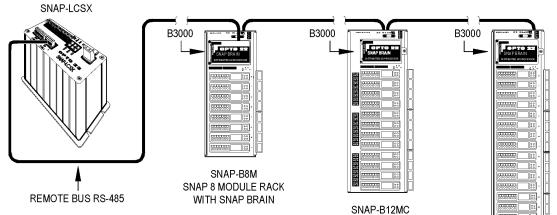
# CONTROLLERS SNAP

DATA SHEET

page 2/8

Description (Continued)

орто 22



SNAP-LCSX Standalone Architecture

SNAP 12 MODULE RACK WITH SNAP BRAIN

SNAP-B16M SNAP 16 MODULE RACK WITH SNAP BRAIN

to use, self-documenting control environment that uses a plain English command set and a long tagname database shared by all FactoryFloor components. SNAP-LCSX and LCSX-PLUS also work with Opto 22's Classic 16-bit software: Cyrano, Mistic MMI, and Mistic Data Server (MDS).

#### Communication Options (Standard)

Serial ports are top-mounted on the controller and feature removable European-style screw terminals.

The SNAP-LCSX has the following communication ports:

- One RS-232 or RS-485 serial port (2-wire or 4-wire), up to 115.2kBd
- One dedicated Opto 22 remote I/O port (2-wire RS-485 with interrupt capability)

The LCSX-PLUS includes two additional communication ports, RS-232 or RS-485 (2-wire or 4-wire).

### Interface Options (Adapter Cards)

The SNAP-LCSX and SX-PLUS are not expandable.

### I/O Connectivity

The RS-485 ports can be used as a serial link to communicate with remote digital and analog I/O units. Up to 4,096 I/O points can be connected to each communication port.

#### Memory Expansion Options

The RAM is used to store a user's control strategy (program) and data. The flash memory (ROM) stores a kernel (operating system) and can be used to store a control strategy permanently. The use of flash technology allows the user to remotely download new firmware offered by Opto 22.

- RAM: 1M, not expandable
- ROM: 256K, not expandable

### Power Supplies

A 5VDC power supply is required. The Opto 22 SNAP PS5 power supply can provide sufficient power for the controller, a B3000 brain, 32 digital I/O points, and up to 8 analog I/O points.

Opto 22 • 43044 Business Park Drive • Temecula, CA 92590-3614 • Phone: (951) 695-3000 • (800) 321-OPTO • Fax: (951) 695-3095 • www.opto22.com

RAM/clock battery	3.6-volt lithium, non-rechargeable, user replaceable, p/n G4BATT32							
I/O	Opto 22 remote I/O using RS-485							
Communication	<ul> <li>COM 0: jumper selectable as RS-232 or RS-485, 2-wire or 4-wire. Modem control signals are present for RS-232 (RTS, CTS, DTR, DCD, and RI). Pull-up, pull-down, and termination are jumper selectable for RS-485 operation, allowing multidrop operation.</li> <li>COM 1: dedicated Opto 22 remote I/O port (2-wire RS-485 with interrupt capability)</li> <li>COM 2 and COM 3 (LCSX-PLUS only): jumper selectable RS-232 or RS-485. RS-232 signals include TX, RX, RTS, and CTS. RS-485 is either 2-wire or 4-wire, with selectable termination and biasing.</li> <li>Note: All ports use low-noise slew-rate-limited drivers and are transient protected to 400W.</li> </ul>							
Real-time clock	Clock/calendar, Epson 64613 with battery backup							
Power requirements	5VDC +/- 5% at 500 mA (maximum)							
Typical operating temperature	0° C to 70° C							
Storage temperature	-40° C to 85° C							
Humidity	5% to 95% relative humidity, non-condensing							
Software	FactoryFloor (OptoControl, OptoDisplay, OptoServer, and OptoConnect) and Classic software (Cyrano, Mistic MMI, and MDS)							
System monitor	Processor and power watchdog timers							

32-bit Motorola 68EC020 processor

1 MB with battery backup

16.67 MHz

256 KB

**Specifications** 

CPU clock frequency

Flash ROM

Item

Opto 22 • 43044 Business Park Drive • Temecula, CA 92590-3614 • Phone: (951) 695-3000 • (800) 321-OPTO • Fax: (951) 695-3095 • www.opto22.com

Inside Sales: (800) 321-OPTO • Product Support: (800) TEK-OPTO • (951) 695-3080 • Fax: (951) 695-3017 • E-mail: sales@opto22.com



Form 1047-080710

CPU

Memory RAM

page 3/8

## CONTROLLERS **SNAP**

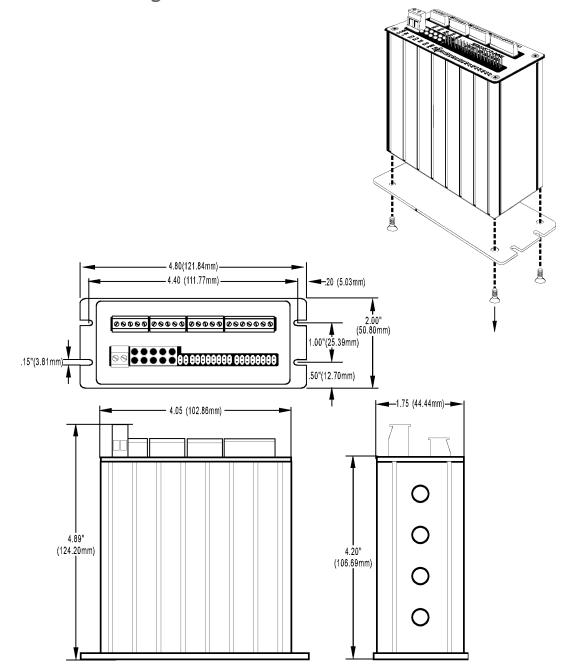
Specification

DATA SHEET

page 4/8

Form 1047-080710

**Panel Mounting and Dimensions** 



Opto 22 • 43044 Business Park Drive • Temecula, CA 92590-3614 • Phone: (951) 695-3000 • (800) 321-OPTO • Fax: (951) 695-3095 • www.opto22.com Inside Sales: (800) 321-OPTO • Product Support: (800) TEK-OPTO • (951) 695-3080 • Fax: (951) 695-3017 • E-mail: sales@opto22.com

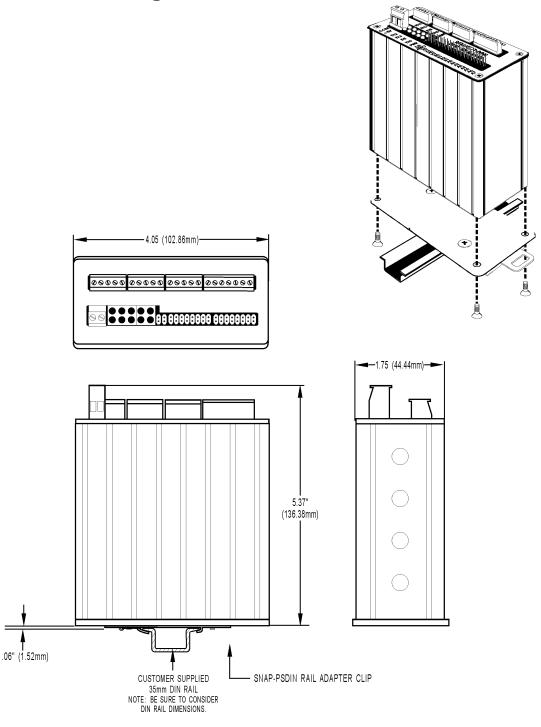


CONTROLLERS SNAP

page 5/8

DATA SHEET Form 1047-080710

**Din Rail Mounting and Dimensions** 



Opto 22 • 43044 Business Park Drive • Temecula, CA 92590-3614 • Phone: (951) 695-3000 • (800) 321-OPTO • Fax: (951) 695-3095 • www.opto22.com

Inside Sales: (800) 321-OPTO • Product Support: (800) TEK-OPTO • (951) 695-3080 • Fax: (951) 695-3017 • E-mail: sales@opto22.com

# **OPTO 22**

CONTROLLERS SNAP

DATA SHEET

Form 1047-080710

## Jumper Settings

Shaded entries show default settings. For more information, see the *SNAP*-*LCSX and LCSX-PLUS Installation Guide*, Opto 22 form number 1061.

Jumper(s)	Description	Position			Setting					
		In			Run from RAM	-	7			
E/R	EEPROM/RAM	Out			Run from EEPROM	=				
			In			Autoboot enabled				
Auto	Autoboot	Out		Autoboot disabled	=					
X0	Communication		In		Binary					
70	Communication	Out			ASCII					
X1	Boot Loader	In			Boot to kernel					
~1	Boot Loader	Out			Boot to loader	=				
		Н	0	F	11			\ \\ +5V 🕢 ს 🖉 იოს		
H0, H1	Host Port	l	n	-	n	COM0				
		0	ut	I	n	COM1	-			
		0	1	2	3					
	Baud Rate	Out	In	In	In	115.2 KBd				
		In	Out	In	In	76.8 KBd				
		Out	Out	In	In	57.6 KBd				
		In	In	Out	In	38.4 KBd		\`  X1 💽  Ø  -		
Baud 0-3		Out	In	Out	In	19.2 KBd		With the second seco		
Dadd 0-0		In	Out	Out	In	9600 Bd				
		Out	Out	Out	In	4800 Bd				
		In	In	In	Out	2400 Bd				
		Out	In	In	Out	1200 Bd		0 MOO L SOH A0 A1 22 A3 A4 55 6 A7 A6 A7		
		In	Out	In	Out	600 Bd	=			
		Out	Out	In	Out	300 Bd				
	Address Bits	Bit 0 In			1					
		Bit 1 In			2					
		Bit 2 In			4					
Address 0-7		Bit 3 In				8				
		Bit 4 In			16		See next name for additional			
		Bit 5 In			32		See next page for additional information on address jumpers.			
		Bit 6 In			64	1				
		Bit 7 In				128				

Opto 22 • 43044 Business Park Drive • Temecula, CA 92590-3614 • Phone: (951) 695-3000 • (800) 321-OPTO • Fax: (951) 695-3095 • www.opto22.com

Inside Sales: (800) 321-OPTO • Product Support: (800) TEK-OPTO • (951) 695-3080 • Fax: (951) 695-3017 • E-mail: sales@opto22.com

## **OPTO 22**

## CONTROLLERS **SNAP**

DATA SHEET

Form 1047-080710

page 7/8

### **Jumper Settings**

#### Address

#### Address Jumpers (Address 0-7)

Use these jumpers to select an 8-bit address from 0 to 255 (0 to FF hexadecimal). The factory default is 1. The most significant bit is 7 and the least significant bit is 0.

76543210	76543210	76543210	76543210	76543210	76543210	76543210	76543210
<ul> <li>XXXXXXXXX</li> </ul>	32	64	96	128	160	192	224
1	33	65	97	129	161	193	225
2	34	66	98	130	162	194	226
3	35 🛛 🖉 🖓 🖉	67	99	131	163	195	227
4	36	68	100	132	164	196	228
5	37	eg 🛛 🖉 🖉 🖉 🖉	101	133	165	197	229
6	38	70	102	134	166	198	230
7	39	71	103	135	167	199	231
8	40	72	104	136	168	200	232
9	41	73	105	137	169	201	233
10	42	74	106	138	170	202	234
11	43	75	107	139	171	203	235
12	44	76	108	140	172	204	236
13	45	77	109	141	173	205	237
14	46	78	110	142	174	206	238
15	47	79	111	143	175	207	239
16	48	80	112	144	176	208	240
17	49	81	113	145	177	209	241
18	50	82	114	146	178	210	242
19	51	83 🛛 🖉 🖉 🖉 🖉	115	147	179	211	243
20	52	84 🛛 🗖 🖉 🗖 🗌	116	148	180	212	244
21	53	85	117	149	181	213	245
22	54	86	118	150	182	214	246
23	55 🗌 🖬 🖌	87	119	151	183	215	247
24	56	88   •   • • • • • • • • • • • • • • • •	120	152	184	216	248
25	57	89 🛛 🖉 🖉 🖉	121	153	185	217	249
26	58	90	122	154	186	218	250
27	59	91	123	155	187	219	251
28 000	60 [] <b></b>	92	124	156	188	220	252
29	61	93	125	157	189	221	253
30	62	94	126	158	190	222	254
31	63 🗌 🖬 🖬 🖬 🖬	95	127	159	191	223	255
		_		_			

■ = JUMPER INSTALLED □ = NO JUMPER

Opto 22 • 43044 Business Park Drive • Temecula, CA 92590-3614 • Phone: (951) 695-3000 • (800) 321-OPTO • Fax: (951) 695-3095 • www.opto22.com

Inside Sales: (800) 321-OPTO • Product Support: (800) TEK-OPTO • (951) 695-3080 • Fax: (951) 695-3017 • E-mail: sales@opto22.com © 1998–2002 Opto 22. All rights reserved. All trademarks, trade names, logos, and service marks referenced herein belong to their respective companies.

## **Products**

Opto 22 develops and manufactures reliable, flexible, easy-to-use hardware and software products for industrial automation, remote monitoring, and data acquisition applications.

### **SNAP PAC System**

Designed to simplify the typically complex process of understanding, selecting, buying, and applying an automation

system, the SNAP PAC System consists of four integrated components:

- SNAP PAC controllers
- PAC Project<sup>™</sup> Software Suite
- SNAP PAC brains
- SNAP I/O<sup>T</sup>

### **SNAP PAC Controllers**

Programmable automation controllers (PACs) are multifunctional, multidomain, modular controllers based on open standards and providing an integrated development environment.

Opto 22 has been manufacturing PACs for many years. The latest models include the standalone SNAP PAC S-series and the rack-mounted SNAP PAC R-series. Both handle a wide range of digital, analog, and serial functions and are equally suited to data collection, remote monitoring, process control, and discrete and hybrid manufacturing.

SNAP PACs are based on open Ethernet and Internet Protocol (IP) standards, so you can build or extend a system without the expense and limitations of proprietary networks and protocols.

### PAC Project Software Suite

Opto 22's PAC Project Software Suite provides full-featured and cost-effective control programming, HMI (human machine interface) development and runtime, OPC server, and database connectivity software to power your SNAP PAC System.

These fully integrated software applications share a single tagname database, so the data points you configure in PAC Control<sup>TM</sup> are immediately available for use in PAC Display<sup>TM</sup>, OptoOPCServer<sup>TM</sup>, and OptoDataLink<sup>TM</sup>. Commands are in plain English; variables and I/O point names are fully descriptive.

PAC Project Basic offers control and HMI tools and is free for download on our website, www.opto22.com. PAC Project Professional, available for separate purchase, adds OptoOPCServer, OptoDataLink, options for Ethernet link redundancy or segmented networking, and support for legacy Opto 22 serial *mistic*<sup>TM</sup> I/O units.

### **SNAP PAC Brains**

While SNAP PAC controllers provide central control and data distribution, SNAP PAC brains provide distributed intelligence for I/O processing and communications. Brains offer analog, digital, and serial functions, including thermocouple linearization; PID loop control; and optional high-speed digital counting (up to 20 kHz), quadrature counting, TPO, and pulse generation and measurement.

### SNAP I/O

I/O provides the local connection to sensors and equipment. Opto 22 SNAP I/O offers 1 to 32 points of reliable I/O per module,

depending on the type of module and your needs. Analog, digital, serial, and special-purpose modules are all mixed on the same mounting rack and controlled by the same processor (SNAP PAC brain or rack-mounted controller).

# Quality

Founded in 1974 and with over 85 million devices sold, Opto 22 has established a worldwide reputation for highquality products. All are made in the U.S.A. at our manufacturing facility in Temecula, California. Because we

do no statistical testing and each part is tested twice before leaving our factory, we can guarantee most solid-state relays and optically isolated I/O modules for life.

## **Free Product Support**

Opto 22's Product Support Group offers free, comprehensive technical support for Opto 22 products. Our staff of support engineers represents decades of training and experience. Product support is available in English and Spanish, by phone or email, Monday through Friday, 7 a.m. to 5 p.m. PST.

# Free Customer Training

Hands-on training classes for the SNAP PAC System are offered at our headquarters in Temecula, California. Each student has his or her own learning station; classes are limited to nine students. Registration for the free training class is on a first-come, first-served basis. See our website, www.opto22.com, for more information or email training@opto22.com.

# **Purchasing Opto 22 Products**

Opto 22 products are sold directly and through a worldwide network of distributors, partners, and system integrators. For more information, contact Opto 22 headquarters at 800-321-6786 or 951-695-3000, or visit our website at www.opto22.com.

# www.opto22.com

www.opto22.com • Opto 22 • 43044 Business Park Drive • Temecula, CA 92590-3614 • Form 1335-070717 SALES 800-321-6786 • 951-695-3000 • FAX 951-695-3095 • sales@opto22.com • SUPPORT 800-835-6786 • 951-695-3080 • FAX 951-695-3017 • support@opto22.com © 2007 Opto 22. All rights reserved. Dimensions and specifications are subject to change. Brand or product names used herein are trademarks or registered trademarks of their respective companies or organizations.

